Qualitative Reasoning about Function: A progress report

Kenneth D. Forbus Ron Ferguson Seungseok Hyun John Everett

Qualitative Reasoning Group The Institute for the Learning Sciences Northwestern University

Abstract: One important kind of reasoning in engineering problem solving is reasoning about function. This paper outlines research underway in our group to develop an account of reasoning about function, based on ideas from qualitative physics and motivated by teaching and design tasks. Our approach is based on three ideas: that the semantics of function representations should be based on behaviors, that qualitative models of function play a central role in engineering reasoning, and that understanding the relationship between function and modeling assumptions is critical for many engineering reasoning tasks.

1. Introduction

Engineers design systems to achieve particular purposes. Verifying that a design will in fact behave in such a manner as to achieve its purpose is an example of *reasoning about function*. Another example is explaining the role a subsystem plays in a larger structure. For instance, the condenser in a steam propulsion plant serves both to reject waste heat to the environment and to recycle condensate to serve as feedwater, thus reducing the load on the ship's distillation plant. A third example is finding work-arounds, ways to keep a system operating under degraded conditions. Driving down a mountain road with a leaky brake cylinder, for example, may require pumping the brake to slow down, and periodically stopping to replenish the fluid in the brake system.

These examples suggest that reasoning about function is important for a variety of engineering tasks. This has been recognized by many AI researchers, ranging from the work of Chandrasekaran and his students (cf. [1]) in using functional representations in diagnosis to de Kleer's early work on understanding the teleology of electronic circuits using qualitative reasoning [2]. Recently there has been renewed interest in reasoning about function, motivated both by progress in representing and reasoning about behaviors and by AI workers tackling more challenging problems. This paper describes work in progress by our group on representing and reasoning about function. Section 2 outlines our approach. Sections 3 and 4 describe two tasks which provide the context for our work. Section 5 summarizes.

9/24/93

2. Our Approach

Our goal is to extend the state of the art in qualitative physics to include representations of function, and reasoning techniques which use these representations to capture more of the kinds of reasoning about physical artifacts performed by scientists, engineers, and just plain folks. Since this research is occurring in the context of a long-term effort to develop a knowledge base for engineering thermodynamics, we restrict ourselves to systems of that kind, along with the pneumatic and/or hydraulic control systems used with them. We measure our progress with reference to two tasks:

- Education and Training: We want an account of functional representations and reasoning which
 can be used in the construction of teaching software, including intelligent tutoring systems and
 learning environments.
- Design: Our account should provide leverage in building computer programs which can help
 designers in new ways, such as critiquing designs and ensuring that specifications are correctly met.

Our current approach can be summarized in terms of three ideas:

- 1. The semantics of functional representations can be usefully extended by basing it on the notion of total envisionments.
- 2. Ontological committments, expressed using representations from qualitative physics, are necessary to define many functional terms.
- 3. Reasoning about modeling assumptions is an important aspect of reasoning about function.

We describe each of these ideas in turn.

2.1 Extending the semantics of functional predicates

Our particular approach to defining the semantics of a representation vocabulary for function is motivated by the work of Franke [3]. Franke showed that at least some funtional predicates could be given precise definitions in terms of behaviors. For example, a part P of a system S can be said to PREVENT some behavior B if (a) the set of possible behaviors for S does not contain B and (b) the set of possible behaviors of a new system S' which differs from S in that P is removed does include B in its set of possible behaviors. A relief valve in a boiler, for instance, prevents the boiler from reaching a pressure so high that the walls of the boiler would rupture. Franke used QSIM's formalism for attainable envisionments [8] as his language for representing behaviors.

Recently Vescovi, Iwasaki, Fikes, and Chandrasekaran [4] extended this approach to provide causal accounts that are rich enough to assign credit for particular aspects of behaviors across time to individual model fragments. Their language, CFRL, provides a vocabulary for defining functional concepts in terms of behaviors represented as linear sequences of states. Since CFRL is based on compositional modeling [5], which is a generalization of ideas from Qualitative Process theory [6], we are using CFRL as a starting point, extending it with representations from QP theory as needed.

One of the first extensions we have made is to use our logic of occurrence [7] as the representation for behaviors instead of QSIM behaviors or linear state sequences. We believe this extension is useful for two reasons:

1. Most complex systems have many modes of operation, and our information about their internals is often limited. (In conceptual design, for instance, few numerical values may be available.)

Consequently, reasoning about such systems generally involves reasoning about several possible behaviors.

The starting state of a system can be partially specified, so that even if subsequent behaviors were completely determined, figuring out which full specified state is the starting point requires the manipulation of multiple behaviors.

These properties of complex systems suggest that using a linear sequence of states as a semantics of behavior (as in CFRL) is fine for explaining the results of a simulation (which indeed was a central motivation) but that it cannot suffice for functional reasoning in general. QSIM behaviors, which are *attainable envisionments* [7], provide an appropriate representation for the first problem but not the second, since an attainable envisionment consists of every behavior possible from a given, completely determined initial state. On the other hand, a *total envisionment* is the union of the attainable envisionments from every logically consistent state of the system, and hence can provide a representation that solves the second problem. Because a total envisionment characterizes the kinds of behaviors that are possible starting points, it provides the basis for reasoning about behaviors whose initial state is only partially specified.

Envisionments are useful conceptual tools for designing and analyzing representations and algorithms. This does not mean that computing total envisionments is necessary to reason about function, of course. Envisionments can be used as theoretical entities used in analyses without actually explicitly computing them, just as game trees and problem spaces are used as theoretical entities when reasoning about planners and problem solvers. Depending on the task, they can be partially explored as required, using incremental techniques that support partial-state reasoning¹.

2.2 Function and Ontology

We believe that many functional terms require as part of their definition some form of ontological commitment beyond just behaviors. For example, consider the idea of transfer. Intuitively, we would say that a pump transfers oil from a cooler to a sump when it causes the oil to move from the cooler to the sump. We can partially capture this intuition in terms of QP theory by defining transfer as a pattern of direct influences which conserve the total amount of some class of quantity. That is,

```
∃pi: Active (at(pi,s))
transfer(src,dst,q,s) ⇔ ∧HasDInfluence(pi,q(src),-1)
∧HasDInfluence(pi,q(dst),+1)
```

where HasDInfluence(pi,q,+1) is true exactly when there is a positive quantity fr such that process instance pi contains as part of its direct influences I+(q, fr). HasDInfluence(pi,q,+1) is defined similarly, with I- instead of I+. Thus for a reasonable definition of fluid flow, the following influences

I+(amount-of-in(oil,liquid,sump),pump-flow-rate)

```
I-(amount-of-in(oil.liquid,cooler), pump-flow-rate)
```

support the deduction that the pump is causing a transfer of oil from the cooler to the sump.

The concept of convert can be defined in a similar fashion, i.e.,

AAAI Workshop on Reasoning about Function

¹ Dennis DeCoste's Ph.D. thesis, in progress, describes several such techiques.

 $\begin{array}{l} \text{Convert}(\text{src}, \, \text{dst}, \, q_i, \, q_j, \, \text{s}) & \Leftrightarrow \\ & \wedge \, \text{HasDInfluence}(\text{pi}, \, q_i \, (\text{src}), \, -1) \\ & \wedge \, \text{HasDInfluence}(\text{pi}, \, q_j \, (\text{dst}), \, +1) \\ & \wedge \, q_i \, \neq \, q_i \end{array}$

For example, in a combustion process fuel oil is converted to internal energy.

Our current work on these representations is going in two directions. First, we are extending the vocabulary itself to include a broader range of functional concepts, such as detection and isolation. Second, while the current definitions capture transfer and convert at the level of individual physical processes, the same concepts apply to systems whose behavior can consist of many physical processes, occurring both in parallel and sequentially. We are extending our formal definitions to include such cases.

2.3 Modeling assumptions and functional reasoning

Most realistic reasoning tasks require producing results even when one's knowledge and data are incomplete. Consequently, most reasoning requires making and using assumptions, choosing them judiciously according to the requirements of the task, monitoring results to detect when they are incorrect, and figuring out how to change assumptions when previous choices turn out to be inadequate. Engineering problem solving especially requires reasoning about assumptions, since making reasonable assumptions is the essence of modeling. Therefore functional reasoning in engineering tasks needs to take modeling assumptions into account.

The importance of identifying and validating the assumptions underlying the models used in reasoning can be seen in the following example. Suppose we are analyzing the design of an automatic combustion control system for a boiler, to ensure that it will perform its intended job of regulation. Part of the system's job is to ensure that there is always at least a certain minimum amount of water in the boiler, to prevent it from melting. If the designer had modeled the feedwater system as an infinite source, and we were unaware of this assumption in using the designer's model in our reasoning, we might incorrectly conclude that the automatic combustion control would do its job correctly.

Compositional modeling [5] is being developed to provide a precise account of the role of modeling assumptions in reasoning about the physical world. It extends the modeling ideas of QP theory to be applicable to any ontology, and even to models consisting only of sets of equations. A key idea is that modeling assumptions must be explicitly represented, so that programs can reason about them. In most current engineering design systems, for instance, modeling assumptions are either "wired in" or implicit in the choice of models provided by the human user of the system. This limits the amount of consistency checking and automation that can be provided. If we are to develop systems that critique designs, we must be able to trace backwards from our conclusions about behavior to the assumptions upon which they are based. As Section 4 describes, we believe reasoning about modeling assumptions will also be crucial for many kinds of intelligent tutoring systems and learning environments.

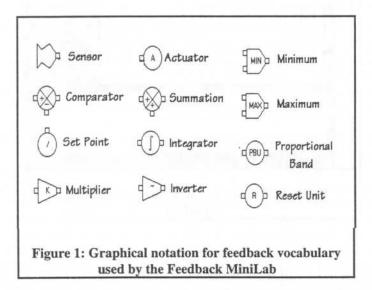
The next sections describe the specific projects we are pursuing to investigate these ideas.

3. Reasoning about Control Systems

Control systems are, in some sense, function incarnate. Control theory provides a vocabulary of ideas, such as measurement, comparison, and correction, that constitute an essential part of every engineer's vocabulary. This vocabulary is defined without reference to any particular implementation technology, so that much of the reasoning about control systems occurs at a functional level. Formalizing this vocabulary is therefore a natural place to start in investigating reasoning about function. Furthermore, a formal vocabulary of control concepts could have many useful applications. Consider for example the training problems at the U.S. Navy's Surface Warfare Officer's School, which trains officers in the operation and maintenance of shipboard propulsion systems. As it happens, Automatic Boiler control systems are among the most complex systems in a propulsion plant. Students find them very difficult to understand. Instructors find them very difficult to teach. Yet they are critical for efficient plant operation. To build intelligent tutoring systems and learning environments for such systems, we must first develop good representations for control concepts.

One problem with the way training currently occurs is a focus on physical phenomena and representations. Consider for example the Automatic Combustion Control (ACC) system, which is part of the Automatic Boiler Control system. The purpose of the ACC is to maintain an appropriate steam pressure and fuel-air ratio in the face of changing demands for steam. It does this by measuring steam pressure, steam flow, and air flow, and adjusting the flow of fuel and air accordingly. Some of the complications in the design of an ACC include the following:

- The fuel-air ratio must be kept within a narrow range -- too rich, and visible black exhaust will be generated, which is undesirable if one wishes not to be seen. Too lean, and white smoke will be produced, which signals loss of efficiency.
- The air flow is controlled by Forced Draft Blowers (essentially, huge fans) whose inertia is significant. Consequently, there is a maximum rate at which their speed can be changed.

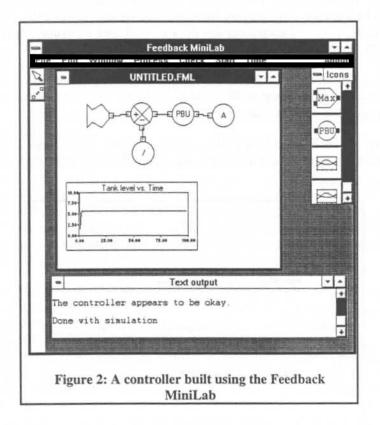


Physically, Automatic Combustion Controls can be complicated devices: A typical schematic in a Navy manual consists of three sensors, nine pneumatic computing elements which perform comparisons,

AAAI Workshop on Reasoning about Function

selections, and scaling, and two controlled elements. In some pneumatic implementation technologies, the computing elements are the equivalent of operational amplifiers, where the same kind of element is used to implement multiple functions according to the equipment it is connected to. The relationships between the physical structure and the function can be quite complex: Sometimes a single aspect of function is distributed among several components, while in other cases a single component implements several distinct aspects of function. For example, the device which measures the pressure of steam in a boiler, the Master Sender, provides the measurement, comparison, proportional band, and reset action for that boiler, producing as output a signal which is then processed by several components to produce the appropriate control actions.

Even though students must ultimately understand how the components of this system implement its functionality, we suspect that making sure students are first well-versed in the ideas of feedback control at a functional level will accelerate their learning. Consequently, we have been developing a functional vocabulary for feedback systems, and a program which allows students to investigate feedback ideas with a functional representation, without regard to an underlying implementation technology.² Figure 1 shows the graphical notation for the vocabulary. The current program allows students to use a graphical editor to create and experiment with controllers via numerical simulation. Figure 2 illustrates one such controller, for a single input, single output control problem (i.e., keeping the level of fluid in a tank constant with variable flow in by manipulating the outlet flow).



Notice that the representation used, although functional, is numerical rather than qualitative. Automatically constructing simulated controllers is much simpler than building general physical

² The initial version of this system was written as part of the STEAMER project [9]. AAAI Workshop on Reasoning 6 9/24/93 about Function simulations, because the flow of information inside the controller lends itself to a straightforward objectoriented simulation. Currently we are working towards extending this system in two ways:

- 1. We are developing a qualitative domain theory to complement the numerical models that currently implement the functional vocabulary. By supporting qualitative reasoning about control systems, we should be able to build programs that provide critiques of a student's design.
- 2. We are extending the Feedback MiniLab to use self-explanatory simulators [10,11] as system simulations. Using self-explanatory simulators should both improve the quality of explanations and support more interesting student critiques. For example, if the qualitative analysis predicts that the student's controller won't correct properly for changes in a particular parameter, the self-explanatory simulator could be used to search for a set of disturbances that would bring that situation about and show it to the student.

4. Skeptical Analysis of Designs

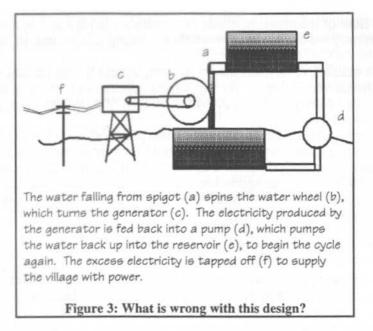
An important subproblem in design is verifying that an artifact can actually achieve its intended function. In some ways this is simpler than the problem of recognizing function, because the presumed function is part of the input. In other ways it is more complex, since the degree of accuracy desired can range from purely qualitative (e.g., using an incremental envisioner to demonstrate that the desired behavior is possible) to detailed numerical values (e.g., deriving via analysis or numerical simulation a set of ranges for parameter values that constrain the artifact to exhibit the desired behaviors). Another source of complexity is that the design may only have been partially analyzed, or, in the case of instructional tasks, the student would typically only communicate a small fraction of the assumptions he or she used in the analysis. Such partial explanations must be filled in, to ensure that consistent and plausible solutions exist. We call this particular task *skeptical analysis* [6]. We are currently developing an account of this kind of reasoning.

Skeptical analysis involves abductive inference. That is, given a description and partial explanation of how a system is supposed to behave, part of the task is finding a set of assumptions which would allow the behavior to deductively follow from these assumptions, the physical structure of the system, and physical laws (as expressed in domain theories). If no such set of assumptions exists, then the input explanation must be wrong, and a good skeptic will provide an explanation of what aspects lead to this abductive unsatisfiability. If such assumptions can be found, the next task of a skeptic is to search for strong arguments against them. If all the plausible sets of assumptions can be defeated, then again the explanation fails. If one set of assumptions survives, then the output of the skeptic should be the full explanation. If more than one set of assumptions survives, then the output of the skeptic should be a comparison of the alternatives, and suggestions about how one might distinguish between them.

An example will make this more concrete. Accounts of perpetual motion machines are a classic headache of patent examiners and debunkers of con men. Typically such schemes can be understood in terms of errors in the relative magnitudes of forces or in the neglecting of important factors, like friction. Consider the perpetual motion machine described in Figure 3. Clearly this explanation is incorrect, but why? The problem is that the amount of work required to raise the water is the same as that gained by letting it fall. Therefore even if the water wheel and pump and every other part of the system were absolutely perfect, there would not be any power left over. And since there is invariably friction in the water wheel, belt, pipes, pump, etc., the system will quickly come to a halt without some external source of power. Historically, it took quite a long time for the notion of power generation by perpetual motion to be laid to rest. While even qualitative versions of the law of energy conservation suffice to rule it out, formulating that perspective on systems took many centuries. Even today, students learning thermodynamics often look for loopholes, and cranks and con artists sometimes claim to find them.

AAAI Workshop on Reasoning about Function

9/24/93



We suspect that three common sources of errors in explanations are

1. *Invalid modeling assumptions*. Assuming that the strength of a container is effectively infinite, for example, can lead a designer to ignore the possibility of boiler explosions. Compositional modeling makes such assumptions explicit, and thus should support skeptical analysis.

2. Invalid closed-world assumptions. Ignoring physical processes implied by the description of the situation (e.g., friction) is a common feature of explanations of perpetual motion machines. Placing a notebook CPU next to its battery can provide a heat path that leads to the heat generated by the CPU ruining the battery. Again, domain theories created using compositional modeling are needed for such reasoning, because the conditions under which models are applicable must be explicitly represented and reasoned about.

3. *Ignoring operational constraints*. An engine design which requires bearings to be replaced every few hours is not likely to be very satisfactory. Such constraints will require domain theories that include more detailed, quantitative models.

The structure of programs that perform skeptical analysis depends in part on the task to be performed. For instance, a designer's assistant should note which aspects of a design need further refinement or analysis to confirm that the desired functionality is achievable. Furthermore, such an assistant should, given a set of domain-specific safety criteria, look for potential violations of these criteria. For instance, in designing a boiler one should think about how much time the operators will have between detecting a low level of feedwater before the boiler runs dry. If that time is too short for the crew to take effective action, the design should be changed to make the interval longer. (Qualitative reasoning suffices to point out the potential problem, but clearly quantitative analyses are needed to calculate intervals for both the dynamics and likely time to execute actions.) A skeptic which is part of a learning environment should gear its analysis of a student's explanation to the current pedagogical goals of the system.

5. Discussion

We have described our work in progress towards a qualitative account of representing and reasoning about function. To summarize our ideas so far:

• *Qualitative representations are central in reasoning about function.* Qualitative representations make explicit the nature of conceptual entities in the system and the causal connections between them. Qualitative representations provide part of the vocabulary needed for conceptual design, and provide a good starting point for students trying to learn a complex system.

• Quantitative representations are useful for reasoning about function. Often representations of function are conceived as more abstract than representations of physical behavior or structure. As argued above, indeed they often are. However, just as reasoning about structure and behavior benefits from using multiple levels of abstraction, so does reasoning about function. For example, numerical functional models can support reasoning about detailed behaviors without incurring the cost of detailed physical modeling.

• Modeling assumptions and closed-world assumptions are a key part of the vocabulary connecting function to behavior. In critiquing designs, the assumptions underlying the explanation of proposed behavior must be carefully checked for validity and completeness.

Acknowledgments

The port of the Feedback MiniLab to Windows in C++ was carried out by Scott Bucholtz. We thank B. Chandrasekaran, D. Franke, and Y. Iwasaki for valuable feedback. This research is supported by the Computer Science Division of the Office of Naval Research.

REFERENCES

1. Sembugamoorthy, V. and Chandrasekaran, B. "Functional representation of devices and compilation of diagnostic problem-solving systems.", in Kolodner, J. and Riesbeck, C. (Eds.) *Experience, Memory, and Reasoning*, Erlbaum, 1986.

2. de Kleer, J. "How Circuits Work", Artificial Intelligence, 24, 1984.

3. Franke, D. "Deriving and using descriptions of purpose," IEEE Expert, April, 1991, pp 44-47.

4. Vescovi, M. Iwasaki, Y., Fikes, R., and Chandrasekaran, B. "CFRL: A language for specifying the causal functionality of engineered devices," to appear in *Proceedings of AAAI93*.

5. Falkenhainer, B. and Forbus, K. "Compositional Modeling: Finding the Right Model for the Job", *Artificial Intelligence*, **51** (1-3), October, 1991.

6. Forbus, K. "Qualitative process theory," Artificial Intelligence, 24, 1984.

7. Forbus, K. "The Logic of Occurrence", Proceedings of IJCAI-87, August, 1987.

8. Kuipers, B. "Qualitative Simulation", Artificial Intelligence, 29, September, 1986.

9. Forbus, K. "An interactive laboratory for teaching control system concepts", BBN Technical Report No. 5511, January, 1984.

AAAI Workshop on Reasoning about Function 9/24/93

10. Forbus, K. and Falkenhainer, B. "Self-explanatory simulations: An integration of qualitative and quantitative knowledge", *Proceedings of AAAI-90*, August, 1990.

11. Forbus, K. and Falkenhainer, B. "Self-Explanatory Simulations: Scaling up to large models", *Proceedings of AAAI-92*, July, 1992.